EVERLIGHT ELECTRONICS CO.,LTD.

Technical Data Sheet

1206 Package Chip LED (1.1 mm Height)

15-21SURC/S530-A2/TR8

Features

- Package in 8mm tape on 7" diameter reel.
- Compatible with automatic placement equipment.
- Compatible with infrared and vapor phase reflow solder process.
- Mono-color type.
- Pb-free.

Descriptions

- The 15-21 SMD Taping is much smaller than lead frame type components, thus enable smaller board size, higher packing density, reduced storage space and finally smaller equipment to be obtained.
- Besides, lightweight makes them ideal for miniature applications. etc.

Applications

- Automotive: backlighting in dashboard and switch.
- Telecommunication: indicator and backlighting in telephone and fax.
- Flat backlight for LCD, switch and symbol.
- General use.

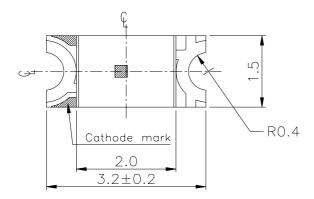


Device Selection Guide

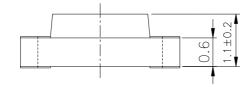
PART No.	Chip		To a Cala	
	Material	Emitted Color	Lens Color	
15-21SURC/S530-A2/TR8	AlGaInP	Hyper Red	Water Clear	

Everlight Electronics Co., Ltd. http://www.everlight.com Rev 1.1 Page: 1 of 9

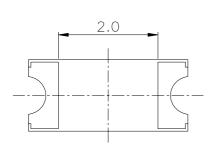
Package Outline Dimensions

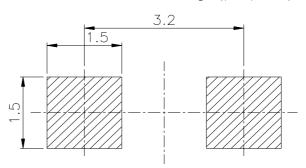






For reflow soldering (propose)





Note: The tolerance unless mentioned is ± 0.1 mm, unit is mm

Everlight Electronics Co., Ltd. Device No: SZDSE-151-073

http://www.everlight.com

Prepared date: 08-02-2004

Rev 1.1

Page: 2 of 9

Prepared by: Malone Yu



Absolute Maximum Ratings (Ta=25℃)

Parameter	Symbol	Rating	Unit
Reverse Voltage	V_R	5	V
Forward Current	I F	25	mA
Operating Temperature	Topr	-40 ~ +85	$^{\circ}\!\mathbb{C}$
Storage Temperature	Tstg	-40~ +90	$^{\circ}\! \mathbb{C}$
Soldering Temperature	Tsol	260 (for 5 second)	$^{\circ}\!\mathbb{C}$
Electrostatic Discharge	ESD	2000	V
Power Dissipation	Pd	60	mW
Peak Forward Current (Duty 1/10 @1KHz)	IFP	60	mA

Electro-Optical Characteristics (Ta=25°C)

Parameter	Symbol	Min.	Тур.	Max.	Unit	Condition	
Luminous Intensity	Iv	15	38		mcd		
Viewing Angle	2 \theta 1/2		130		deg		
Peak Wavelength	λр		632		nm		
Dominant Wavelength	λd		624		nm	IF=20mA	
Spectrum Radiation Bandwidth	Δλ		20		nm		
Forward Voltage	VF		2.0	2.4	V		
Reverse Current	Ir			10	μΑ	V _R =5V	

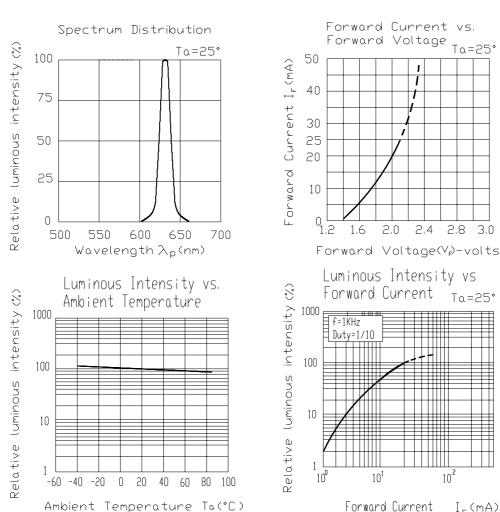
Everlight Electronics Co., Ltd. http://www.everlight.com Rev 1.1 Page: 3 of 9

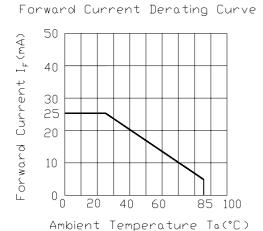
Ta=25°

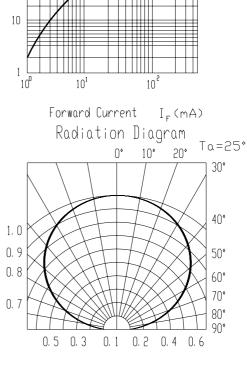
2.8

2.4

Typical Electro-Optical Characteristics Curves







2.0

Everlight Electronics Co., Ltd. Rev 1.1 http://www.everlight.com Page: 4 of 9

Label explanation

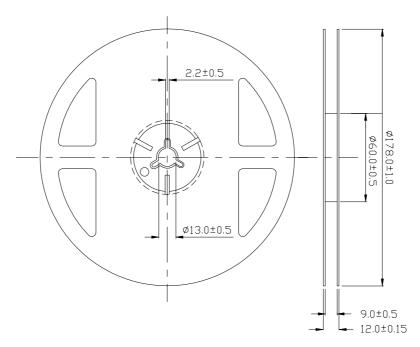
CAT: Luminous Intensity Rank

HUE: Dom. Wavelength Rank

REF: Forward Voltage Rank



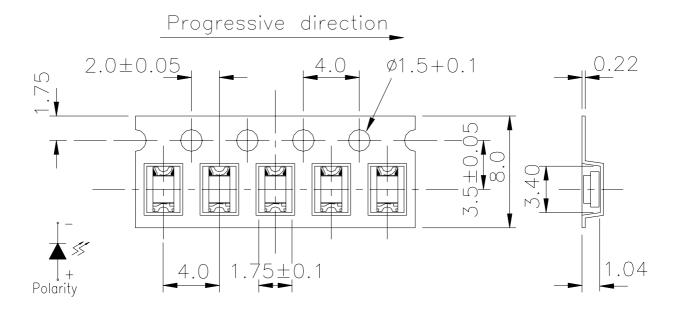
Reel Dimensions



Note: The tolerance unless mentioned is ± 0.1 mm, unit is mm

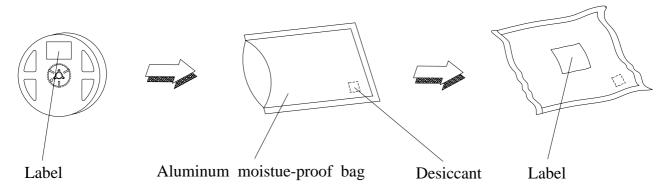
Everlight Electronics Co., Ltd. http://www.everlight.com Rev 1.1 Page: 5 of 9

Carrier Tape Dimensions: Loaded quantity 2000 PCS per reel



Note: The tolerance unless mentioned is ± 0.1 mm, unit is mm

Moisture Resistant Packaging



Everlight Electronics Co., Ltd. Device No: SZDSE-151-073

http://www.everlight.com Prepared date: 08-02-2004 Rev 1.1

Page: 6 of 9

Prepared by: Malone Yu



Reliability Test Items And Conditions

The reliability of products shall be satisfied with items listed below.

Confidence level: 90%

LTPD: 10%

No.	Items	Test Condition	Test Hours/Cycles	Sample Size	Ac/Re
1	Reflow Soldering	Temp. : 260°C±5°C 5 sec.	6 Min.	22 Pcs.	0/1
2	Temperature Cycle	$H: +100^{\circ}\mathbb{C}$ 15min $\int 5 \text{ min}$ $L: -40^{\circ}\mathbb{C}$ 15min	300 Cycles	22 PCS.	0/1
3	Thermal Shock	$H: +100^{\circ}\mathbb{C}$ 5min $\int 10 \sec$ $L: -10^{\circ}\mathbb{C}$ 5min	300 Cycles	22 PCS.	0/1
4	High Temperature Storage	Temp. : 100°C	1000 Hrs.	22 PCS.	0/1
5	Low Temperature Storage	Temp. : - 40° C	1000 Hrs.	22 PCS.	0/1
6	DC Operating Life	$I_F = 20 \text{ mA}$	1000 Hrs.	22 PCS.	0/1
7	High Temperature / High Humidity	85°C/85% RH	1000 Hrs.	22 PCS.	0/1

Everlight Electronics Co., Ltd. http://www.everlight.com Rev 1.1 Page: 7 of 9

Precautions For Use

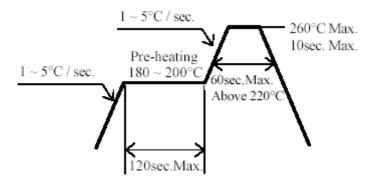
1. Over-current-proof

Customer must apply resistors for protection, otherwise slight voltage shift will cause big current change (Burn out will happen).

- 2. Storage
 - 2.1 Do not open moisture proof bag before the products are ready to use.
 - 2.2 Before opening the package, the LEDs should be kept at 30°C or less and 90% RH or less.
 - 2.3 The LEDs should be used within a year.
 - 2.4 After opening the package, the LEDs should be kept at 30° C or less and 70%RH or less.
 - 2.5 The LEDs should be used within 168 hours (7 days) after opening the package.
 - 2.6 If the moisture absorbent material (silica gel) has faded away or the LEDs have exceeded the storage time, baking treatment should be performed using the following conditions.

Baking treatment : $60\pm5^{\circ}$ C for 24 hours.

- 3. Soldering Condition
- 3.1 Lead solder temperature profile



- 3.2 Reflow soldering should not be done more than two times.
- 3.3 When soldering, do not put stress on the LEDs during heating.
- 3.4 After soldering, do not warp the circuit board.
- 4. Soldering Iron

Each terminal is to go to the tip of soldering iron temperature less than 280°C for 3 seconds within once in less than the soldering iron capacity 25W. Leave two seconds and more intervals, and do soldering of each terminal. Be careful because the damage of the product is often started at the time of the hand solder.

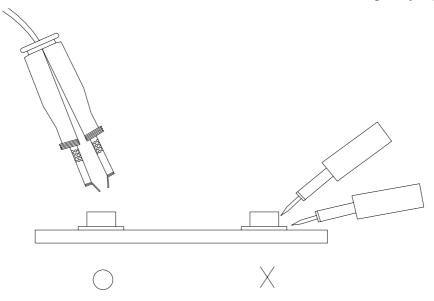
Everlight Electronics Co., Ltd. http://www.everlight.com Rev 1.1 Page: 8 of 9

Device No: SZDSE-151-073 Prepared date: 08-02-2004 Prepared by: Malone Yu



5.Repairing

Repair should not be done after the LEDs have been soldered. When repairing is unavoidable, a double-head soldering iron should be used (as below figure). It should be confirmed beforehand whether the characteristics of the LEDs will or will not be damaged by repairing.



EVERLIGHT ELECTRONICS CO., LTD.

Office: No 355, Zhong Shan North Rd, WuJiang, Economy Development Zone(YunXi Area), SongLing Town, WuJiang City, Jiang Su PRC, China. Tel: 0512-63409123-1603 Fax: 0512-63409123-1510 http://www.everlight.com

Everlight Electronics Co., Ltd. http://www.everlight.com Rev 1.1 Page: 9 of 9